

ASSEMBLY INSTRUCTION

ITEM NO: 9515DGY-1PW / Power Reclining Chair.

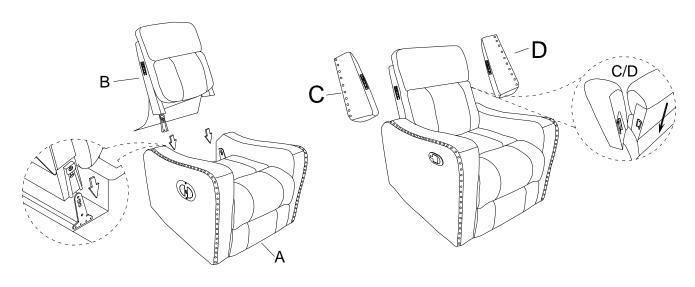
NO.	PARTS LIST	QTY	DESCRIPTION
Α		1	Seat
В		1	Back Rest
С		1	LSF ear
D		1	RSF ear
Е		1	Plug with wire

STEP 1:

Align the femal metal bracket at the back onto the male metal bracket at the seat, insert back rest to the seat then push to the end and make sure it is fixed in position securely.

STEP 2:

Align the metal bracket at the ear onto the male metal bracket at the back rest, push the ear down and make sure it is fixed in position securely.



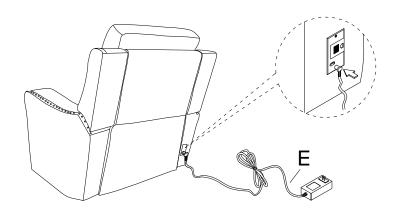
MADE IN VIETNAM Page: 1/3



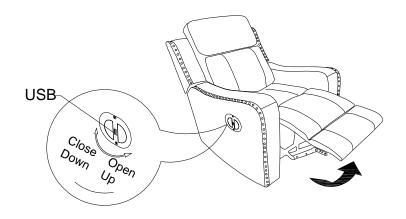
ASSEMBLY INSTRUCTION

ITEM NO: 9515DGY-1PW / Power Reclining Chair.

STEP 3:



STEP 4: STEP 5 Completed:





CARE INTRUCTION POLYESTER FURNITURE

In order to maintain the original appearance of your polyester furniture, please follow below simple care procedures. °Avoid exposing polyester furniture directly to sunlight or heating and air conditioning outlets. Exposure to sunlight or heating and air conditioning outlets will fade/damage polyester furniture.

°Wipe gently with a damp soft cloth to remove dust, dirt and any grime build up.

MADE IN VIETNAM Page: 2/3



ASSEMBLY INSTRUCTION

ITEM NO: 9515DGY-1PW / Power Reclining Chair.

• CARE INSTRUCTION FOR POLYESTER:

In order to maintain the original appearance of your polyester furniture, please follow below simple care procedure.

- Avoid exposing furnitere directly to sunlight or heating and air conditioning outlets. exposure to sunlight or
- heating and air conditioning outlrts will fade/damage polyester.

Wipe gently with a damp soft cloth to remove dust, dirt and any grime build up.



- Disconnect the electrical plug from the wall outlet before cleaning, moving, serving or when not in use for an extended period of time.
- Plug directly into a wall outlet. Do not use an extension cord or adaptor.
- Check the condition of the power transfomers, electrical cords, plugs and connectors monthly. Keeps the power
 - adaptor and electrical cords away from heat sources. Never operate the unit with a damaged
- power adaptor, electrical cord, plug or connector.
- Before moving the product, please disconnect the electrical plug from the wall outlet and secure the mechanism to prevent unexpected opening or movement. Never move the product
- by the mechanism, legrest, or reclining back.

Do not attempt to disassemble or service the adaptor or motor. No serviceable part are inside.

Do not allow electrical cord to be pinched between moving parts or between the frame and the floor. Do not place cord under carpet or in location where it could become worn.

Unplug the power cord immediately if you detect strange odors or fumes coming from the chair.

MADE IN VIETNAM Page: 3/3