

# **ASSEMBLY INSTRUCTION**

ITEM NO: 9816GY-RL / 9816BU-RL / 9816SN-RL(1/2)Right Side 2-Seater with Pull-out Bed. 9816GY-LC / 9816BU-LC / 9816SN-LC (2/2)Left Side Chaise with Hidden Storage.

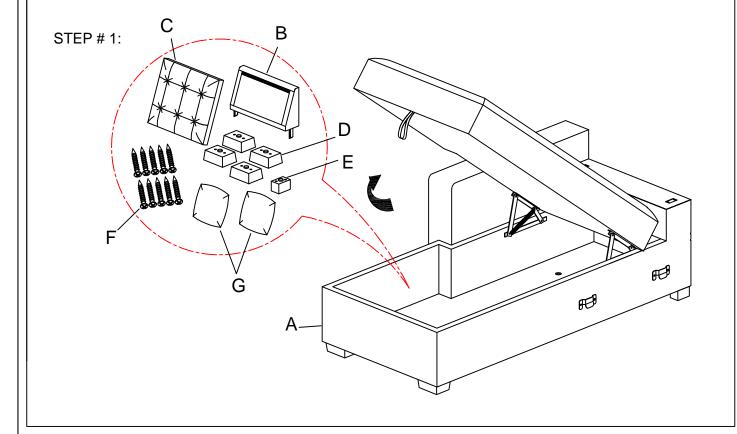
9816GY-LC / 9816BU-LC / 9816SN-LC: Chaise back cushion, pillow, wooden legs and hardware are stored in the hidden storage. please take out for assembly.

### PARTS LIST-LC

174110 2101 20				
NO.	PARTS LIST	QTY	DESCRIPTION	
A		1	SEAT FRAME	
В		1	BACK FRAME	
С		1	CHAIR BACK CUSHION	
D	115*85*45mm	4	WOODEN LEGS	
Е	70*45*45mm	1	WOODEN LEGS	
F	<b>©))))))))</b> M5*40mm	10	WOOD SCREW	
G	18"*18"	2	PILLOW	

#### PARTS LIST-RI

NO.	PARTS LIST	QTY	DESCRIPTION
Н		1	SEAT FRAME
I		1	BACK FRAME
J		2	2-SEATER BACK CUSHION

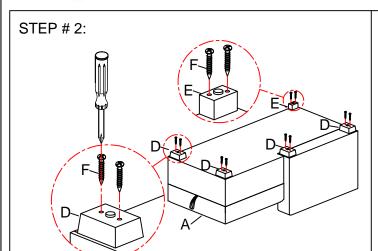


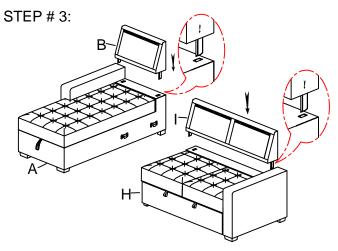
MADE IN VIETNAM Page: 1/2

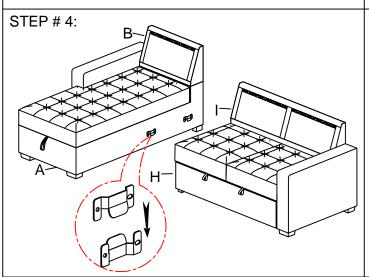


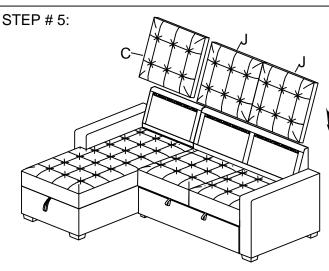
## **ASSEMBLY INSTRUCTION**

ITEM NO: 9816GY-RL / 9816BU-RL / 9816SN-RL(1/2)Right Side 2-Seater with Pull-out Bed. 9816GY-LC / 9816BU-LC / 9816SN-LC (2/2)Left Side Chaise with Hidden Storage.

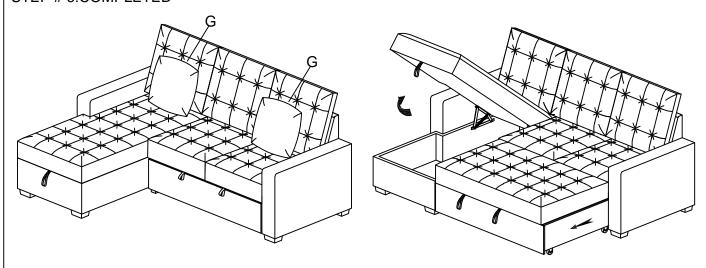








### STEP # 6:COMPLETED



### CARE INSTRUCTION FOR FABRIC FURNITURE

In order to maintain the original appearance of your fabric funiture, please follow below simple care procedures.

°Avoid exposing furniture directly to sunlight or heating and air conditioning outlets. Exposure to sunlight or heating and air conditioning outlets will fade/damage fabric.

°Wipe gently with a damp soft cloth to remove dust, dirt and any grime build up.

MADE IN VIETNAM Page: 2/2